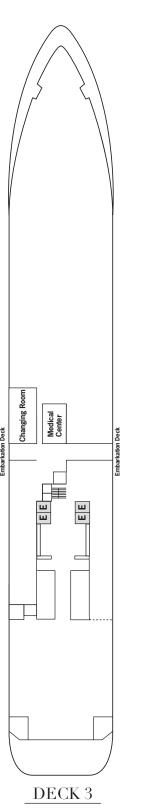
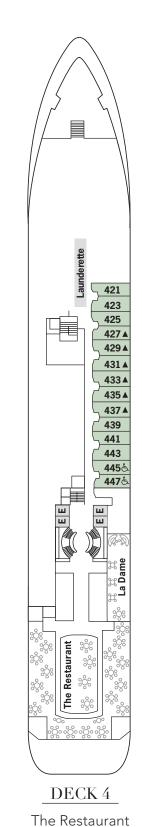
SILVER WIND – Deck Plans

Effective from November 2021



Changing Room
Medical Centre



La Dame

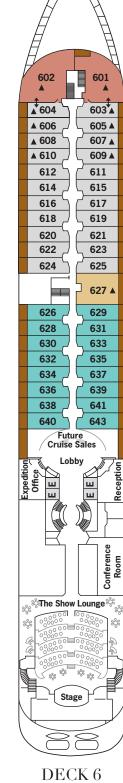
Launderette

▲ 506 ₋ 505 ▲ **▲** 508 507 ▲ **▲** 510 , 509 ▲ ▲ 512 \ 511 ▲ 514 515 516 517 518 519 520 \ 521 522 523 524 525 527 4 526 529 528 531 530 533 532 535 534 537 536 539 538 541 540 543 542 545 ○ Lobby ○ Dolce Vita DECK 5

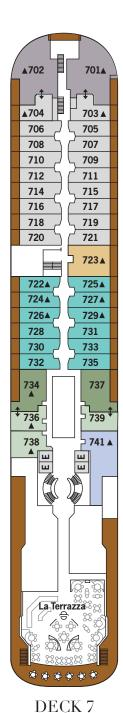
Dolce Vita

Boutique

Photo Studio



DECK 6
The Show Lounge
Conference Room
Expedition Office
Reception

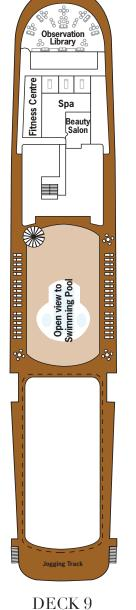


La Terrazza



▲802 801▲ **▲**804 803▲ Lounge (/ Est 350 Pa DECK 8

Pool Deck
Pool Bar
The Grill
Panorama Lounge
Connoisseur's Corner



Fitness Centre
Beauty Spa
Observation Library
Jogging Track

SUITE CATEGORIES

Owner's Suite
Grand Suite \dots
Royal Suite
Silver Suite
Medallion Suite
Deluxe Veranda Suite
Classic Veranda Suite
Vista Suite

SPECIFICATIONS

Crew
Officers International
Guests
Tonnage
Length 514.14 Feet/156.7 Metres
Width 70.62 Feet/21.5 Metres
Speed 18 Knots
Passenger Decks 7
Connecting Suites
3rd Guest Capacity
Handicap Suites
445, 447
Built
Refurbished 2021
Registry Bahamas
Ice-class Rating

Deckplans are for illustration purposes only and may be subject to change

Suite diagrams shown are for illustration purposes only and may vary from actual square footage. Please refer to suite specifications for square footage.

SILVER WIND – Suite Diagrams

- All suites feature: Butler service
 - Refrigerator and bar setup stocked with your preferences
- Pillow menu
- Luxury bath amenities
- Plush bathrobe and slippers
- Personalised stationery
- Umbrella
- Complimentary Wifi for all suites
- Direct-dial telephone(s)
- Champagne on arrival



OWNER'S SUITE

Available as a one-bedroom configuration or as two-bedrooms by adjoining with a Vista Suite.

1 BEDROOM: 587 SQ. FT. / 55 M² INCLUDING VERANDA (89 SQ. FT. / 8 M2);

2 BEDROOM: 827 SQ. FT. / 77 M² INCLUDING VERANDA (89 SQ. FT. / 8 M²)

- Large veranda with patio furniture and floor-to-ceiling glass doors; bedroom two has additional large picture window
- Living room (with convertible sofa to accommodate an additional quest) (Suite 734 only); bedroom two has additional sitting area
- Separate dining area
- Twin beds or queen-sized bed: bedroom two has additional twin beds or queen-sized bed
- Bathroom with whirpool bath and walkin shower: bedroom two has additional bathroom with walk-in shower
- Walk-in wardrobe(s) with personal safe
- Vanity table(s) with hair dryer
- Writing desk(s)
- Flat-screen HD TVs
- Interactive Media Library
- Bose® sound system with bluetooth connectivity
- Illy® espresso machine
- Unlimited Premium Wifi



GRAND SUITE

Available as a one-bedroom configuration or as two-bedrooms by adjoining with a Classic Veranda Suite.

1 BEDROOM: 1,019 SQ, FT, / 95 M² INCLUDING VERANDA (145 SQ. FT. / 14 M2);

2 BEDROOM: 1,314 SQ. FT. / 122 M² INCLUDING VERANDA (194 SQ. FT. / 18.5 M²)

- Two verandas with patio furniture and floor-to-ceiling glass doors; bedroom two has additional veranda
- Living room (with convertible sofa to accommodate an additional quest); bedroom two has additional sitting area
- Separate dining area
- Twin beds or queen-sized bed; bedroom two has additional twin beds or queen-sized bed
- Bathroom with whirpool bath and walk-in shower; bedroom two has additional bathroom with walk-in shower
- Walk-in wardrobe(s) with personal safe
- Vanity table(s) with hair dryer
- Writing desk(s)
- Flat-screen HD TVs
- Interactive Media Library
- Bose® sound system with bluetooth connectivity
- Illy® espresso machine
- Unlimited Premium Wifi



ROYAL SUITE

Available as a one-bedroom configuration or as two-bedrooms by adjoining with a Classic Veranda Suite.

1 BEDROOM: 736 SQ. FT. / 69 M² INCLUDING VERANDA (126 SQ. FT. / 12 M2);

2 BEDROOM: 1,031 SQ. FT. / 96 M² INCLUDING VERANDA (175 SQ. FT. / 16.5 M²)

- Large veranda with patio furniture and floor-to-ceiling glass doors; bedroom two has additional veranda
- Living room (with convertible sofa to accommodate an additional quest); bedroom two has additional sitting area
- Separate dining area
- Twin beds or queen-sized bed; bedroom two has additional twin beds or queen-sized bed
- Bathroom with whirpool bath and walk-in shower; bedroom two has additional bathroom with walk-in shower
- Walk-in wardrobe(s) with personal safe
- Vanity table(s) with hair dryer
- Writing desk(s)
- Flat-screen HD TVs
- Interactive Media Library
- Bose® sound system with bluetooth connectivity
- Illy® espresso machine
- Unlimited Premium Wifi



SILVER SUITE

Silver Suites accommodate three guests.

517 SQ, FT, / 48 M² INCLUDING VERANDA (92 SQ. FT. / 8 M²)

- Veranda with patio furniture and floor-to-ceiling glass doors
- Living room (with convertible sofa to accommodate an additional quest)
- Sitting area
- Separate dining area
- Twin beds or queen-sized bed
- Bathroom with full-sized bath
- Walk-in wardrobe with personal safe
- Vanity table with hair dryer
- Writing desk
- Flat-screen HD TVs
- Interactive Media Library
- Bose® sound system with bluetooth connectivity
- Illy® espresso machine
- Unlimited Premium Wifi



MEDALLION SUITE


Medallion Suites accommodate three guests

SUITES 801-804: 441 SO.FT./ 41 M² INCLUDING VERANDA (125 SQ. FT. / 12 M²)

SUITES 741: 667 SQ. FT. / 62 M² NO VERANDA

- Large veranda with patio furniture and floor-to-ceiling glass doors (Suites 801–804 only)
- One French balconies providing panoramic ocean views (Suite 741 only)
- Living room (with convertible sofa to accommodate an additional quest)
- Separate dining area (Suite 741 only)
- Twin beds or queen-sized bed
- Bathroom with full-sized bath and shower
- Walk-in wardrobe with personal safe
- Vanity table with hair dryer
- Writing desk
- Flat-screen HD TVs
- Interactive Media Library
- Bose® sound system with bluetooth connectivity
- Illy® espresso machine
- Unlimited Premium Wifi

The configuration of Medallion Suite 741 varies slightly from above.



DELUXE VERANDA CLASSIC VERANDA SUITE

Some Veranda Suites accommodate three guests. The Deluxe Veranda Suite offers preferred central location with identical accommodation to a Classic Veranda Suite

295 SQ. FT. / 27 M² INCLUDING VERANDA (49 SQ. FT. / 4.5 M²)

- Veranda with patio furniture and floor-to-ceiling glass doors
- Sitting area
- Twin beds or queen-sized bed
- Bathroom with walk-in shower
- Walk-in wardrobe with personal safe
- Vanity table with hair dryer
- Writing desk
- Flat-screen HD TVs
- Interactive Media Library • Unlimited Standard Wifi



VISTA SUITE

Some Vista Suites accommodate three guests.

240 SQ. FT. / 22 M² SUITE 738: 325 SQ. FT. / 30 M²

- Large picture window providing panoramic ocean views (Suites 421 to 447 only)
- One French balcony providing panoramic ocean views (Suite 738 only)
- Sitting area
- Twin beds or queen-sized bed
- Bathroom with walk-in shower
- Walk-in wardrobe with personal safe
- Vanity table with hair dryer
- Writing desk
- Flat-screen HD TVs
- Interactive Media Library • Unlimited Standard Wifi

Images are intended as a general reference. Features, materials, finishes and layout may be different than shown.

















