
SILVER SHADOW – Deck Plans

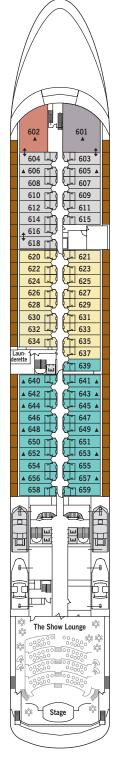
Effective from December 4, 2020



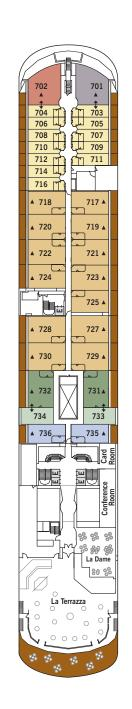


DECK 5

Boutiques Atrium Future Cruise Manager **Reception/Guest Relations** Shore Concierge The Bar The Show Lounge



DECK 6 The Show Lounge



DECK 7 La Terrazza La Dame Conference/Card Room

DECK 8	

▲ 806 808 807

818 817 817

830 7 829

00

Corne

Casino

) 2 2

lq.

 \square

809

815

819 لىلى

825

827 لىلى

831

833

810

812

814

816

820

822 822 824 821 823

826

828

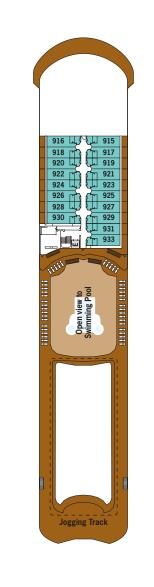
Pool Deck Pool Bar The Grill Connoisseur's Corner Connoisseur's Corner Outdoor area Casino Panorama Lounge

DECK 9

Jogging Track

Fitness Centre







SUITE CATEGORIES

Owner's Suite
Grand Suite
Royal Suite
Silver Suite
Medallion Suite
Deluxe Veranda Suite
Superior Veranda Suite
Classic Veranda Suite
Vista Suite

SPECIFICATIONS

Crew .																		30)2
Officers	5.													. E	Ξu	irc	pp	ea	an
Guests																		38	38
Tonnag	e															2	28,	,25	58
Length								6	1()	Fe	ee	t/	18	36	Ν	/le	tre	es
Width .								81	.8	F	e	et	:/2	24	.9	Ν	/le	tre	es
Speed														1	8.	5	Kr	າວ	ts
Passen	ge	r l	De	ec	ks	5.													7
3rd Gu	est	t C	Ca	р	ac	it	у												
Connec	ctir	ng	9 5	Su	ite	es													\$
416/418	3, 5	51	1/	′5	15),	51	6/	/5	18	3,	6	16	/6	518	8,			
731/733																			
Handic	ар	S	ui	te	es													Ċ	5
535,537	,																		
Refurbi	sh	m	er	٦t													2	201	19
Registr	y.														B	ał	na	ma	as

Deckplans are for illustration porpuses only and may be subject to change

Suite diagrams shown are for illustration purposes only and may vary from actual square footage. Please refer to suite specifications for square footage

DECK 10

Zagara Beauty Spa Observation Library

SILVER SHADOW – Suite Diagrams

All suites feature: • Butler service

• Refrigerator and bar setup

stocked with your preferences

- Pillow menu
- Luxury bath amenities
- Plush bathrobe and slippers



OWNER'S SUITE

Available as a one-bedroom configuration or as bedroom twos (as illustrated) by adjoining with a Vista Suite.

ONE BEDROOM: 919 SQ. FT. / 85 M²

INCLUDING VERANDA (220 SQ, FT, / 20 M²);

• Large veranda with patio furniture and

TWO BEDROOM: 1,264 SQ. FT. / 117 M² INCLUDING VERANDA (220 SQ. FT. / 20 M2)

floor-to-ceiling glass doors;

two has additional sitting area

• Separate dining area and bar

beds or queen-sized bed

• Twin beds or gueen-sized bed;

• Marble bathroom with double

bathroom with full-sized bath

• Vanity table(s) with hair dryer

• Writing desk(s)

connectivity

bedroom two has additional twin

vanity, separate shower and full-sized

whirlpool bath, plus a powder room:

bedroom two has additional marble

• Walk-in wardrobe(s) with personal safe

• 32" / 81 cm flat-screen television(s)

• Bose[®] Sound system with bluetooth

with Interactive Media Library

• Unlimited Premium Wifi

• Illy[®] espresso machine

picture window



GRAND SUITE

Available as a one-bedroom configuration or as bedroom twos (as illustrated) by adjoining with a Veranda Suite.

ONE BEDROOM: 941-1,090 SQ. FT. / 87-101 M²

INCLUDING VERANDA (103-116 SQ. FT. / 10-11 M2);

TWO BEDROOM: 1,286-1,435 SQ. FT. / 119-133 M²

INCLUDING VERANDA (163-176 SQ. FT. / 16-17 M²)

• Large veranda with patio furniture and

floor-to-ceiling glass doors;



ROYAL SUITE

Available as a one-bedroom configuration or as bedroom twos (as illustrated) by adjoining with a Veranda Suite.



SILVER SUITE Silver Suites accommodate three quests.



MEDALLION SUITE Medallion Suites accommodate three guests.

INCLUDING VERANDA (81 SQ. FT. / 8 M²)

• Veranda with patio furniture and

floor-to-ceiling glass doors

• Twin beds or queen-sized bed

• Marble bathroom with double

whirlpool bath

vanity, separate shower and full-sized

521 SQ. FT. / 49 M²

345 SQ. FT. / 32 M²

- Veranda with patio furniture and floor-to-ceiling glass doors
- Living room with sitting and dining area

 - Marble bathroom with double vanity, full-sized bath, separate shower

 - Writing desk
- Walk-in wardrobe with personal safe • Vanity table with hair dryer • Writing desk
- 32" / 81 cm flat-screen television with Interactive Media Library
- Bose[®] Sound system with bluetooth connectivity
- Unlimited Premium Wifi
- Illy[®] espresso machine





bedroom two has additional large bedroom two has additional veranda • Living room with sitting area; bedroom • Living room with sitting area; bedroom two has additional sitting area • Separate dining area and bar


- Twin beds or queen-sized bed; bedroom two has additional twin beds or aueen-sized bed
- Marble bathroom with double vanity, separate shower and full-sized whirlpool bath, plus a powder room; bedroom two has additional marble bathroom with full-sized bath
- Walk-in wardrobe(s) with personal safe
- Vanity table(s) with hair dryer
- Writing desk(s)
- 32" / 81 cm flat-screen television(s) with Interactive Media Library
- Bose[®] Sound system with bluetooth connectivity
- Unlimited Premium Wifi
- Illy[®] espresso machine



ONE BEDROOM: 967-1,007 SQ. FT. / 90-94 M² INCLUDING VERANDA (110-116 SQ. FT. / 10-11 M²);

TWO BEDROOM: 1,312-1,352 SQ. FT. / 122-126 M² INCLUDING VERANDA (170–176 SQ. FT. / 16–17 M²)

- Large veranda with patio furniture and floor-to-ceiling glass doors; bedroom two has additional veranda
- Living room with sitting area; bedroom two has additional sitting area
- Separate dining area and bar
- Twin beds or gueen-sized bed; bedroom two has additional twin beds or aueen-sized bed
- Marble bathroom with double vanity, separate shower and full-sized whirlpool bath, plus a powder room; bedroom two has additional marble bathroom with full-sized bath
- Walk-in wardrobe(s) with personal safe
- Vanity table(s) with hair dryer
- Writing desk(s)
- 32" / 81 cm flat-screen television(s) with Interactive Media Library
- Bose[®] Sound system with bluetooth connectivity
- Unlimited Premium Wifi
- Illy[®] espresso machine



- 32" / 81 cm flat-screen television(s) with Interactive Media Library
- Bose[®] Sound system with bluetooth connectivity
- Illy[®] espresso machine

• Walk-in wardrobe with personal safe

- Marble bathroom with double vanity, separate shower and full-sized whirlpool bath
- Vanity table with hair dryer

• Twin beds or queen-sized bed

• Writing desk

• Sitting area

• Separate dining area

- Unlimited Premium Wifi

653-701 SQ. FT. / 61-65 M² INCLUDING VERANDA (110-123 SQ. FT. / 10-11 M²)

• Veranda with patio furniture and

• Living room (with convertible sofa to

accommodate an additional guest)

floor-to-ceiling glass doors

- Personalised stationery
- Umbrella
- Complimentary Wifi for all suites
- Direct-dial telephone(s)
- Champagne on arrival





DELUXE VERANDA SUITE VISTA SUITE SUPERIOR VERANDA SUITE CLASSIC VERANDA SUITE

Veranda Suites 605, 606, 640-645, 648, 649, 652, 653, 656 and 657 accommodate three guests. Deluxe Verandas offer preferred central location with identical accommodations to Classic and Superior Verandas.

INCLUDING VERANDA (60 SQ. FT. / 6 M²)

287 SQ. FT. / 27 M²

- Sitting area
- Twin beds or queen-sized bed
- Walk-in wardrobe with personal safe
- Vanity table with hair dryer
- 32" / 81 cm flat-screen television
- with Interactive Media Library
- Unlimited Standard Wifi

- Large picture window providing panoramic ocean views (Vista Suite)
- Sitting area
- Twin beds or queen-sized bed
- Marble bathroom with double vanity, full-sized bath, separate shower
- Walk-in wardrobe with personal safe
- Vanity table with hair dryer
- Writing desk
- 32" / 81 cm flat-screen television with Interactive Media Library
- Unlimited Standard Wifi



Images are intended as a general reference. Features, materials, finishes and layout may be different than shown.

