MS SPITSBERGEN

3

- Expedition Team
- Nordic style
- Two different restaurants
- Fitness room and panoramic sauna
- Sun deck and two outdoor Jacuzzis
- Two-storey panorama lounge

PASSENGER CAPACITY: 335

BEDS: 243

YEAR OF CONSTRUCTION: 2009 (Year of refurbishment 2016)

SHIP YARD: Estaleiro Navais de Viana do

Castelo (POR)

GROSS TONNAGE: 7,344 t LENGTH: 100.54 m BEAM: 18.0 m

SERVICE SPEED: 15 knots CAR CAPACITY: 0



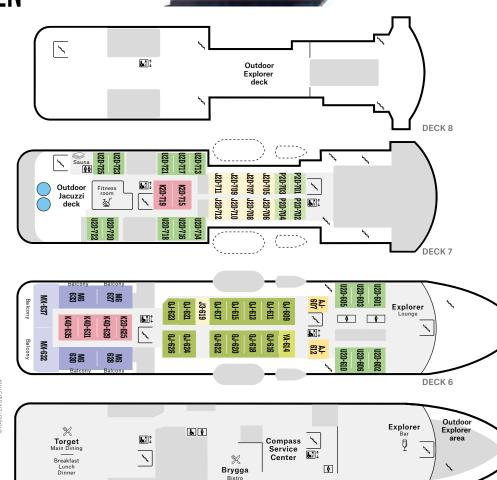
Reception




Torget main restaurant

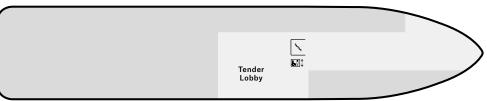


Expedition suite





DECK 5



				DECK 3
EXPEDITION SUITES	MX	Owner's suite	32-33 m ²	Two rooms, with double bed, seating area, TV, minibar, kettle, stereo, private balcony or bay window.
	MG	Grand suite	28-29 m ²	One room, seating area and double bed, TV, minibar, kettle, private balcony.
	Q	Mini suite	16-23 m ²	One room with double bed, TV, kettle.
ARCTIC SUPERIOR	Q١	Outside cabin	14-18 m ²	Double bed, kettle, TV, limited/no view.
	YA	Outside cabin	18 m²	Double bed, kettle, TV, limited/no view. Adapted for guests with disabilities.
	P	Outside cabin	14-15 m ²	Double bed and TV, kettle. Partly obstructed view.
	U	Outside cabin	11-14 m ²	Double bed and TV, table, kettle.
POLAR OUTSIDE	0	Outside cabin	13-14 m ²	Double bed and TV.
	N	Outside cabin	13 m ²	One bed, two pullman, TV.
	Α	Outside cabin	9-13 m ²	Upper and lower berths, TV.
	J	Outside cabin	11-12 m ²	Double bed, TV, limited/no view.
	AJ	Outside cabin	9 m ²	Upper and lower berths, TV, limited view.
POLAR INSIDE	K	Superior inside cabin	15-20 m ²	Double bed, TV.
	ı	Inside cabin	9-14 m ²	Separate beds, one bed can be turned into a sofa.